

State and Federal Accountability



Vision and Mission

Vision:

Missouri public schools: the best choice...the best results!

Mission:

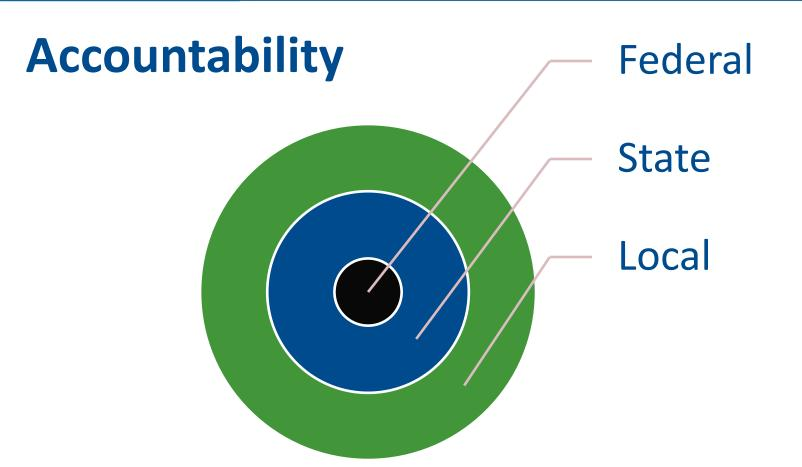
...To guarantee the superior preparation and performance of every child in school and in life.













Federal (Title I)



Policy Focus

Aggregation Focus

Identification Focus

Protection of access to quality education

Building level

- Low performing Title I bldgs.
- Low performing groups
- Low graduation rate

Academic Achievement

Academic Progress

Graduation Rate

English Language Acquisition

Attendance



Federal (Title I)



Standards	ELA	Gr. 3-8, HS
Assessments	Math	Gr. 3-8, HS
Ranking	Science	Elem, Middle, High

Identify lowest performing TI buildings and student groups Includes graduation rate Includes acquisition of English language if applicable

Federal (Title I)

Academic Standards



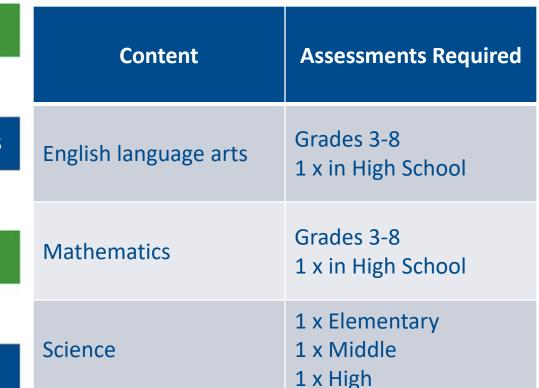
Assessments



Aligned Coursework



Graduation





ESSA



- Title I identification complete
- Title I (disproportionate rates) published
- Consider how to use T II to address disproportionality
- DESE developing a set of plan revisions

MSIP 5





Statute



Supt. Cert.



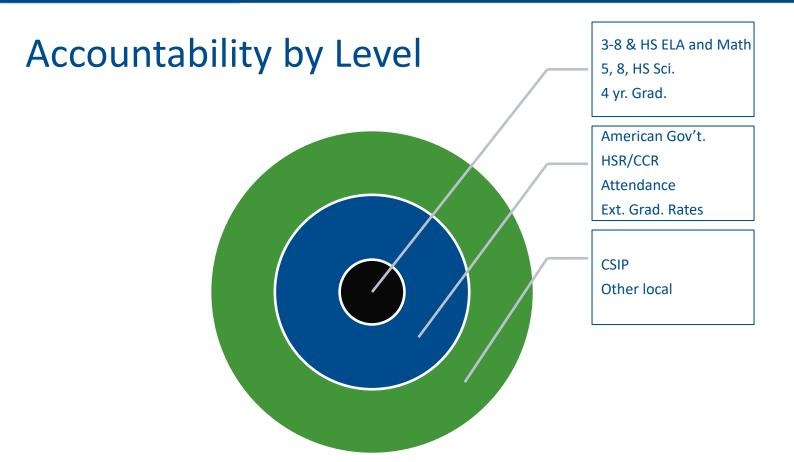
CSIP

- Federal assessments + American Gov't.
- HSR/CCR
- Attendance
- Federal graduation rate
 - + extended year rates



Local Accountability

- CSIP at a minimum
- Other factors as diverse as our districts



MSIP 5 Policy Goals

- Articulate the State's expectations
- Distinguish performance of schools and districts
- Empower all stakeholders with information
- Promote continuous improvement and innovation

MSIP 5 2018 APR Changes

- Hold Harmless transition implemented
- Status targets recalculated
- Science points not included (field test)
- Federal graduate definition implemented for CCR and Graduation Rate
- Partial attendance adjustment



Science Effects

- Science Notice:
 - Absence of 2018 science data may have increased or reduced the APR percentage.
 - □ This is a *one-year* effect.

APR History

	2014		2015		2016		2017		2018	
	#	%	#	%	#	%	#	%	#	%
70% +	523	95.6	526	95.8	527	95.6	527	95.6	539	97.3
50%-69.9%	16	2.9	18	3.3	20	3.6	20	3.6	11	2.0
<50%	8	1.5	5	0.9	4	0.7	4	0.7	4	0.7
Total LEAs	547		549		551		551		554	



MSIP 6

- Draft Standards posted
 - Organized by five pillars
- Presented to State Board on March 26
- Expect rule in May
- Please share you thoughts



Chris Neale, Assistant Commissioner

Chris.Neale@dese.mo.gov

573-751-4234